

Repair Parts

B2000-8 Cyclone® Bender

GAR_TL_024

Effective for models with serial numbers beginning with "N".

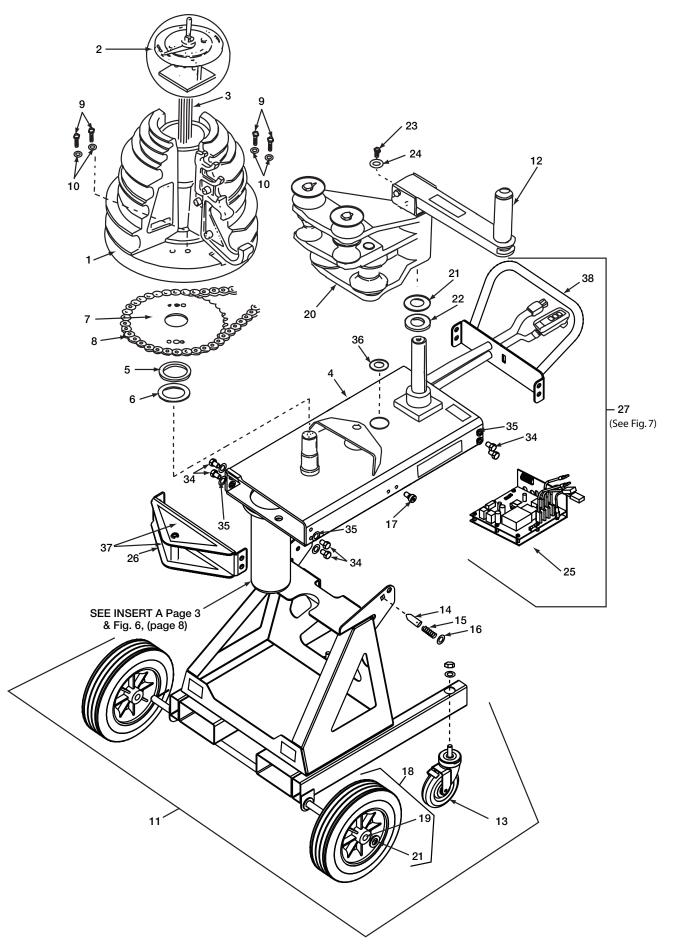
IMPORTANT: RECEIVING INSTRUCTIONS

Visually inspect all components for shipping damage. If you find damage, notify the carrier at once.

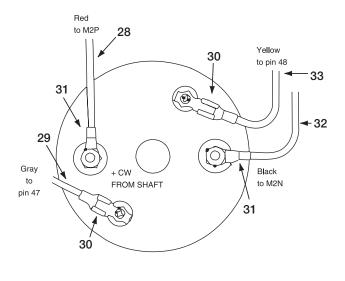
Shipping damage is NOT covered by warranty. The carrier is responsible for all repair or replacement costs resulting from damage in shipment.



Figure 1 B2000 Bender Assembly



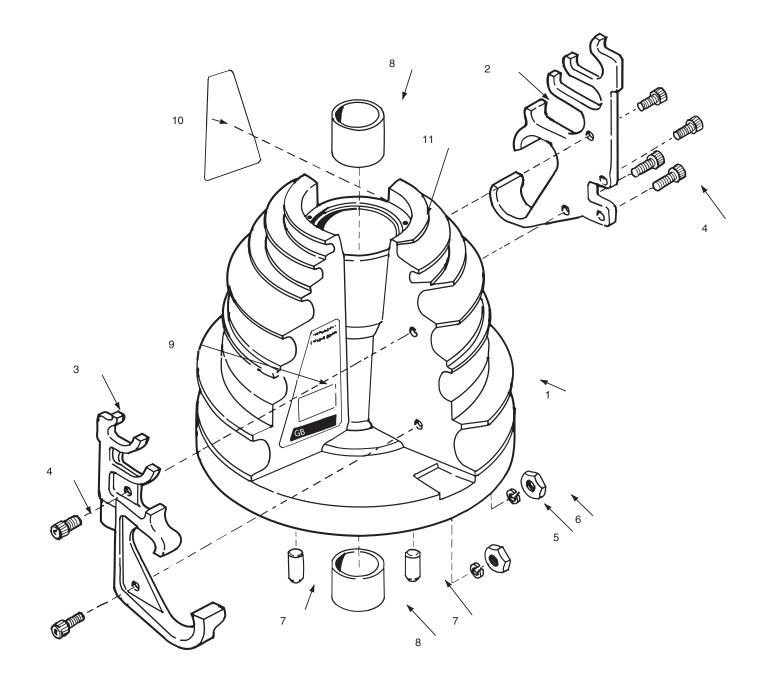
INSERT A



Bottom of Electric Motor Parts List Below

	B2000 Bender Assembly				
Item #	Part #	# Req'd	Description		
1	Figure 2, pg. 4	1	Shoe Sub Assm		
2	Figure 3, pg. 5	1	Limit Switch Assm		
3	CL712647SR	1	Cable, Limit and Switch		
4	SHM115	1	Sprocket Housing		
5	CL157108	1	Washer, Shoe		
6	CL221108	1	Washer, Thrust		
7	CL170228	1	Shoe Sprocket		
8	CL333066	1	Chain		
9	Common Repl. Part	4	%"-24 x 2-½ Grade 5 Zinc Plated Hex Cap Screw		
10	Common Repl. Part	4	%" plu SAE Flat Washer		
11	LA205	1	Leg Assembly (incl. 13, 19 & 21)		
12	CK994900	1	Upper Roller and Handle (Figure 5)		
13	CB208	2	Casters Assm (Hardware incl.)		
14	CL185061	1	Locking Pin		
15	CL183110	1	Spring		
16	F57044	1	Ring		
17	M00084	2	Screw, Shoulder		
18	WB207	2	Wheel Assm (incl. 19 & 21)		
19	Common Repl. Part	. 2	$\frac{3}{2}$ " x 1- $\frac{1}{4}$ " Zinc plated cotter pin		

B2000 Bender Assembly, cont.				
Item #	m # Part # # Req'd		Description	
20	CU295900K	1	Roller Housing Assm (Figure 4)	
21	CK696108	1	Washer	
22	CL229248	4	Shim	
23	Common Repl. Part	1	%" -16 x 1" g. Low Carbon Hex Head Cap Screw Zinc plated	
24	Common Repl. Part	1	%" Zinc plated USS Flat Washer	
25	EC2006	1	Relay Control Assm (Figure 9)	
26	LP204	1	End Plate (incl. 34 & 35)	
27	HC12	1	Handle & Ctrl Ckt Assm (Figure 7)	
28	call tech suppor	t 1	Wire Assembly (See Above)	
29	call tech suppor	t 1	Wire Assembly (See Above)	
30	E1001104	2	Push-on Connector (See Above)	
31	E1001021	2	Ring-Tongue Connector (See Above)	
32	call tech suppor	t 1	Wire Assembly (See Above)	
33	call tech suppor	t 1	Wire Assembly (See Above)	
34	Common Repl. Part	8	1/2"-13 x 7/4" Alloy Plain Finish Socket Head Cap Screw	
35	Common Repl. Part	8	1/2" Plain Finish High Collar Lock Washer	
36	CM129006	1	Seal	
37	LK15	2	Decal Kit	
38	H905	1	Rear Handle	



	Shoe Subassembly				
Item #	Part # # Req'd		Description		
1	CL199809K	1	Shoe Bending (Incl. items 7, 8, 9 and 10)		
2	CN542005	1	Clamp, IMC (Incl. items 4, 5, 6)		
3	CN541005	1	Clamp, EMT (Incl. items 4, 5, 6)		
4	Common	6	%" -18 x 2¼" Plain Alloy Socket Head		
	Replaceable Part		Cap Screw		
5	Common	6	%" Plain Finish Medium Split Lock		
	Replaceable Part		Washer		
6	Common	6	%" -18 Low Carbon Plain Finish		
	Replaceable Part		Finished Hex Nut		

Shoe Subassembly, cont.				
Item #	# Part # # Req'd		Description	
7	CK691061	2	Pin	
8	CL61107	2	Bearing (includes 2)	
9	CM126026	1	Instruction Decal - Stub-Up	
10	CM127026	1	Instruction Decal - Offset	
11	CM627028	2	Insert, Shoe	

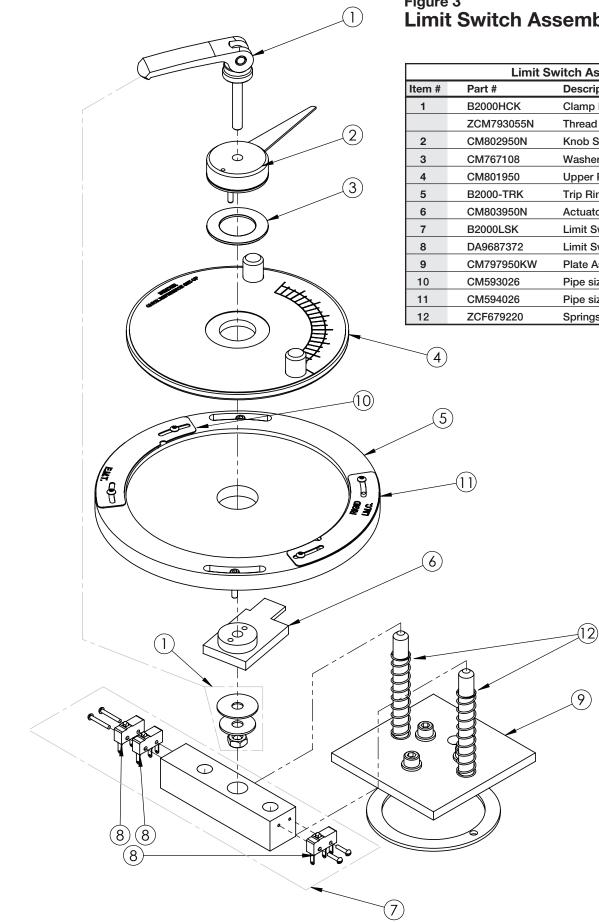
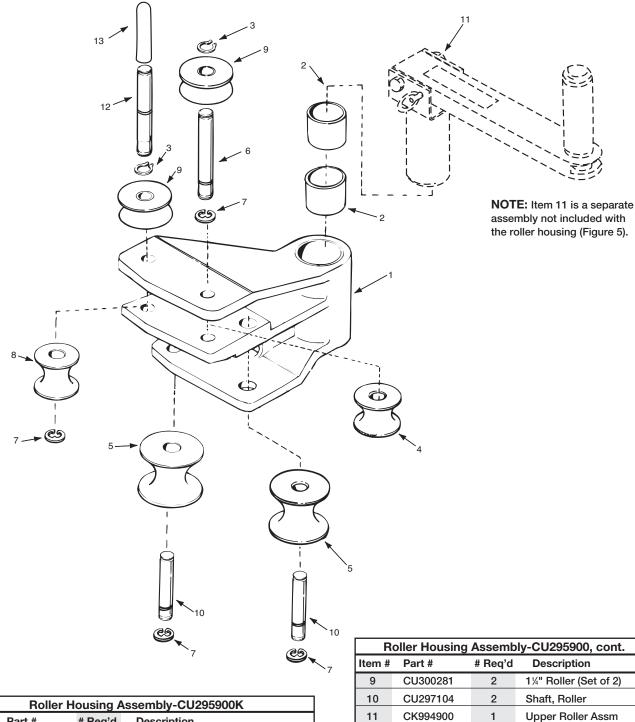


Figure 3 Limit Switch Assembly

	Limit Switch Assembly				
Item #	n # Part # Description				
1	B2000HCK	Clamp Kit			
	ZCM793055N	Thread Locker (for #1) not pictured			
2	CM802950N	Knob Sub Assembly Kit			
3	CM767108	Washer			
4	CM801950	Upper Plate Assembly			
5	B2000-TRK	Trip Ring Assembly Kit (Incl. #10 & #11)			
6	CM803950N	Actuator Kit			
7	B2000LSK	Limit Switch Kit			
8	DA9687372	Limit Switching (3-Pack)			
9	CM797950KW	Plate Assembly Kit			
10	CM593026	Pipe size decal EMT			
11	CM594026	Pipe size decal Rigid/IMC			
12	ZCF679220	Springs			

Figure 4 Roller Housing Assembly – CU295900K



12

13

Part#

#4

#5

#8

#9

#3

#7

DC694104

CL343550

1

1

B2000-RK Kit includes:

Roller and Ring Kit

1½" Roller

2" Roller (Set of 2)

1½" Roller 1¼" Roller (Set of 2)

%" External Retaining Ring

%" Carbon Spring Steel E-Clip

(see Figure 5)

Grip, Handle

Qty

1

2

1

2

2

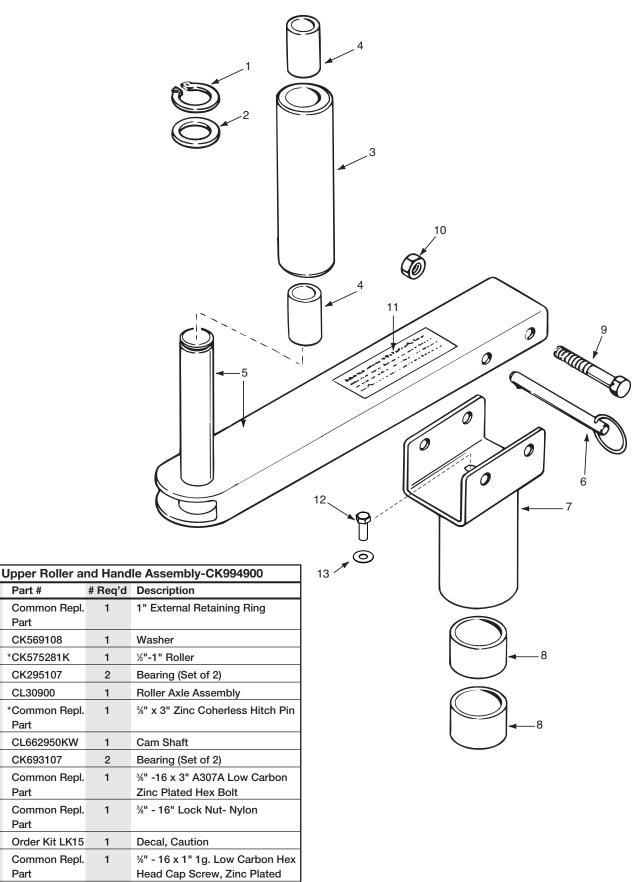
4

Axle

	Roller Housing Assembly-CU295900K				
Item #	Part #	# Req'd	Description		
1	*CU296037K	1	Housing, Roller		
2	CL61107	2	Bearing		
3	Common Repl Part	•	%" External Retaining Ring		
4	CU299281	1	1½" Roller		
5	CU298281	2	2" Roller (Set of 2)		
6	CN452104K	1	Shaft, Roller		
7	Common Repl Part	. 4	%" Carbon Spring Steel E-Clip		
8	CU319281	1	1½" Roller		
*When th	*When the housing is ordered, the bearings will be pre-installed.				

6

Figure 5 Upper Roller and Handle Assembly – CK994900



*These items come with bearings installed.

1

Common Repl. Part

5/16" Zinc Plated USS Flat Washer

Item #

1

2

3

4

5

6

7

8

9

10

11

12

13

Part #

Part

CK569108

CK295107

CL30900

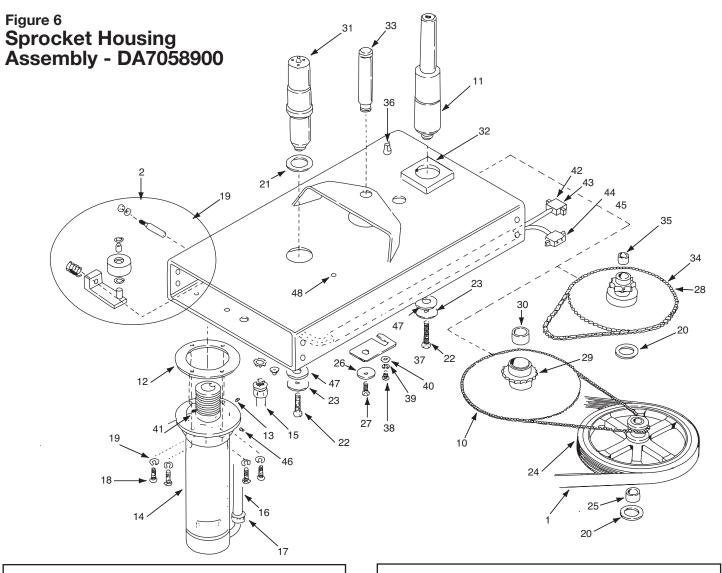
CK693107

Part

Part

Part

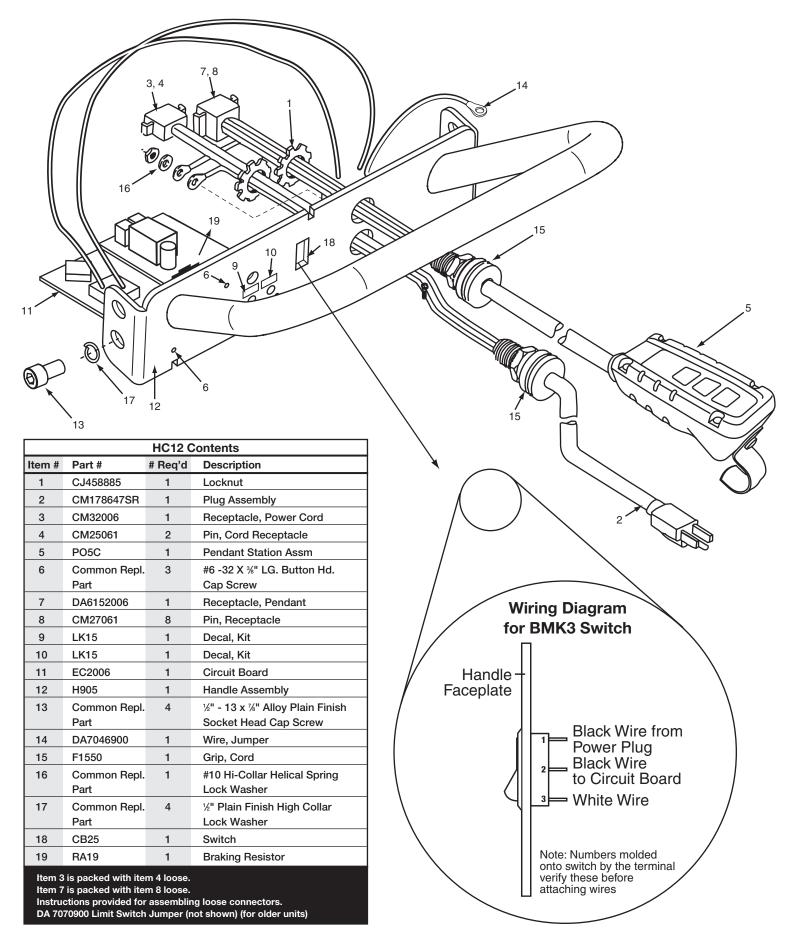
Part



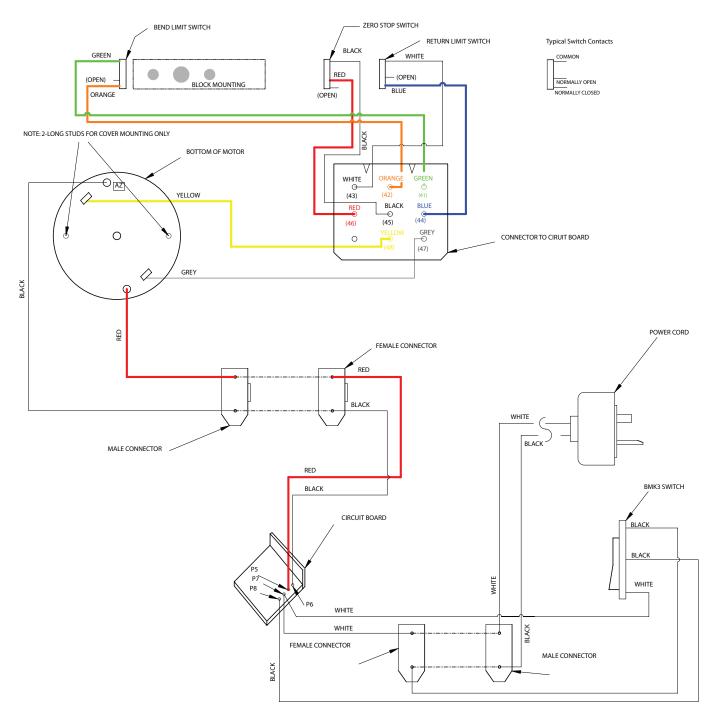
Sprocket Housing Assembly - DA7058900				
Item #	Part #	# Req'd	Description	
1	CL310014	1	Drive Belt	
2	CL306900		Includes:	
		1	Tensioner Assembly	
		1	Snap Ring	
		1	Roller	
		1	*Bearing	
		1	Washer, Thrust	
		1	Tensioner Weldment	
		1	Spring	
		1	Shaft Tensioner	
		1	Nut, .375-16	
10	CL335066	1	Chain, .375 Pitch	
11	CW172104	1	Shaft, Roller Housing	
12	C550357	1	Gasket, Motor	
13	Common Repl. Part	1	Screw (10-32)	
14	CL43259	1	Motor Assembly	
15	CL674096	1	Connector	
16	CL673228	1	Conduit, Flexible	
17	CL675096	1	Connector	
18	Common Repl. Part	4	%" - 24 x 1" Grade S Plain Finish Hex Cap Screw	
19	Common Repl. Part	5	%" Plain Finish Medium Split Lock Washer	
20	CL54108	2	Washer, Thrust	
21	CL656108	1	Bearing	
22	Common Repl. Part	2	1/2" - 30 x 3" Grade 5 Plain Finish Hex Cap Screw	
23	*Common Repl. Part	4	1/2" Belleville Washer	
24	CU541950W	1	Sprocket Assembly w/ Bearings	

Sprocket Housing Assembly - DA7058900, cont.				
Item #	Part #	# Req'd	Description	
25	CL53107	2	Bearing	
26	CL12108	1	Washer	
27	Common Repl. Part	1	%" - 16 x 2" Grade 5 Zinc Plated Hex Cap Screw	
28	CL334066	1	Chain, .625 Pitch	
29	*CU542950K	1	Sprocket Assembly w/ Bearings	
30	CL670107	2	Bearing	
31	CU674104	1	Shaft, Shoe	
32	SHM115	1	Housing, Sprocket	
33	*CL309104	1	Shaft, Sprocket	
34	CL667950KW	1	Sprocket Assembly w/ Bearings	
35	CL53107	2	Bearing	
36	CL224028	1	Stop Screw	
37	CL669101	1	Locking Plate	
38	Common Repl. Part	1	% - 24 x 1/2" LG Grade 5 Med. Carbon Stl. Zinc Plated	
39	Common Repl. Part	1	%" Zinc Plated USS Flat Washer	
40	Common Repl. Part	1	1/4" Plain Finish USS Flat Washer	
41	CL311019	1	Pulley, 10 Groove	
42	DA6153006	1	Connector (Body 40) - limit switch	
43	CM26006	8	Terminal, Female - limit switch	
44	CM33006	1	Connector (M-1) - motor	
45	CM28006	2	Terminal, Female - motor	
46	Common Repl. Part	1	#10 -32 x ⅔²" LG.	
47	CU675108	2	Washer	
48	Common Repl. Part	1	САР	
*These items come with bearings installed.				

Figure 7 Handle and Control Circuit Assembly – HC12



Wiring Schematic



NOTES

GARDNER BENDER LIMITED WARRANTY: Gardner Bender warrants its product against defects in workmanship and materials for 1 year from date of delivery to user. Chain is not warranted. Warranty does not cover ordinary wear and tear, abuse, misuse, overloading, altered products or use of improper fluid.

LIMITED: Limited means that GB warrants to the original purchasers of products from GB authorized distributors at the time of shipment such products shall be free of defects in material and workmanship while the tool is used under normal working conditions. Standard wear and tear, dulling over time, overloading, misuse, and acts of God are not covered under warranty. This warranty does not cover batteries, fuses, or test leads.

When a warranty claim arises, the purchaser must contact GB. If the defect comes under the terms of this limited warranty, GB will arrange, at its sole discretion, one of the following options:

- The product will be repaired at an authorized GB Service Center
- Product will be replaced

The purchaser is solely responsible for determining the suitability of GB for the purchaser's use or resale, or for incorporating them into articles or using them in the purchaser's applications. The distributor is authorized to extend the foregoing limited warranty to its original purchasers in connection with the sales of GB products, provided that such products shall not have been altered by the distributor. The distributor shall be fully responsible for any warranties the distributor makes to its purchasers which are broader or more extensive than GB limited warranty.

LIFETIME WARRANTY

Warranty Limitation: The forgoing warranties are exclusive and are in lieu of all other express and implied warranties whatsoever, including but not limited to implied warranties of merchantability and fitness for a particular purpose. The foregoing warranties do not cover ordinary wear and tear, abuse, misuse, overloading, alterations, products which have not been installed, operated or maintained in accordance with GB written instructions. Test leads, fuses, and batteries are not covered under any implied warranty. "Lifetime" of products that are no longer offered by GB will be either repaired or replaced with an item of GB Instruments choice of similar value. Lifetime is defined as 5 years after GB discontinued manufacturing the product, but the warranty period shall be at least ten years from date of purchase. Original proof of purchase is required to establish original ownership of product.

No warranty will be honored unless an invoice or other proof of purchase date is provided to Gardner Bender. Hand written receipts or invoices will not be honored.

©2016 Product Power, LLC All rights reserved. - See more at: http://www.gardnerbender.com/en/resources/warranty-page#sthash.5Y2dIBQV.dpuf